

## Datasheet











LEDTOUCH™ Downlight WP (Water-proof) series is an ideal replacement for conventional downlight under humid environment such as bathroom and washroom. The series offers up to 50,000hrs long lifetime using genuine OSRAM LED and driver.

### **Benefits**

### Water-proof

- IP65 body
- Die-casting housing

#### Better illumination

- Ideal wide beam angle
- UGR < 22

#### Stable and durable

- 50,000hrs lifetime
- Genuine OSRAM LED and driver

### Easy installation

- Flat design to suit limited ceiling space
- 2.5m external cable

#### Phase-cut dimming

### **Applications**

- Offices
- Commercial buildings
- Retail stores
- Shopping malls
- Lobby and corridors

## Technical Data

| Optical Specifications | 3                    |              |
|------------------------|----------------------|--------------|
|                        | 2.5" × 2             | 3.5"         |
| Luminous Flux          | 330 lm × 2           | 600 lm       |
| Efficacy               | 63 lm/W              | 60 lm/W      |
| CCT                    | 3000K, 4000K, 6500K  |              |
| CRI                    | 80                   |              |
| SDCM                   | <5                   |              |
| UGR                    | <22                  |              |
| Beam Angle             | 90°                  |              |
|                        |                      |              |
| Electrical and Mechai  | nical Specifications |              |
| Input Voltage          | 220-240V AC 50/60Hz  |              |
| Power Consumption      | 5.5W × 2             | 10W          |
| Power Factor           | 0.9                  |              |
| Dimensions<br>(ØD × H) | 80mm × 35mm          | 110mm × 43mm |
| Weight                 | 0.4kg                | 0.3kg        |
| Cover Lens             | PC diffuser          |              |
| Housing                | Aluminium housing    |              |
| System Specifications  | <br>S                |              |
| Power                  | AC line              |              |

| Cystem opcomeations   |                                                                            |      |  |
|-----------------------|----------------------------------------------------------------------------|------|--|
| Power                 | AC line                                                                    |      |  |
| Dimmable              | Phase-cut dimming (10%-100% brightness)                                    |      |  |
| Mounting Hole         | 67mm                                                                       | 95mm |  |
| Installation Height   | 50mm                                                                       | 60mm |  |
| Ceiling Thickness     | 6 to 22mm                                                                  |      |  |
| Operating Temperature | −10°C to +40°C                                                             |      |  |
| Storage Temperature   | −20°C to +80°C                                                             |      |  |
| Environment           | Indoor humid environment (IP65)                                            |      |  |
| Lumen Maintenance     | L70 @25°C - 50,000hrs                                                      |      |  |
| Safety Approval       | Electrical Protection Class II, CB, CE, CCC, Photo-biological safety, RoHS |      |  |

Due to the special conditions of manufacturing process of LED, the typical data of technical parameters can only reflect statistical figures and do not necessarily correspond to the actual parameters of each single product which could differ from typical data.

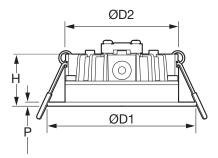
 $\label{thm:condition} \text{Exceeding maximum ratings for operation voltage will cause hazardous overload and will likely destroy the LED module. }$ 

Exceeding maximum ratings for operation and storage temperature will reduce expected life time or destroy the LED module.

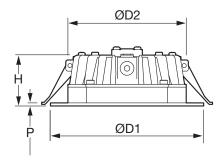
09/16 V1.0 · Specifications are subject to change without notice. Errors and omission excepted, always make sure to use the most recent release.

## Dimensions

2.5"



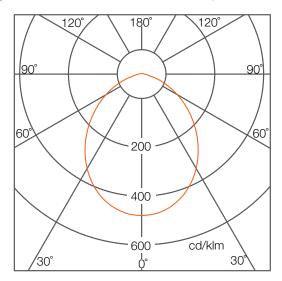
3.5"



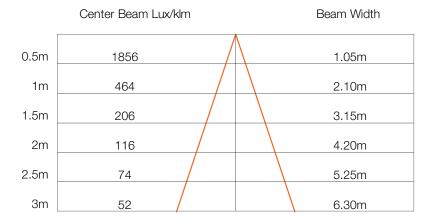
| Dimensions |          |          |  |
|------------|----------|----------|--|
|            | 2.5 inch | 3.5 inch |  |
| ØD1        | 80mm     | 110mm    |  |
| ØD2        | 59mm     | 83mm     |  |
| Н          | 35mm     | 43mm     |  |
| P          | 2.5mm    |          |  |

## **Photometrics**

Light Distribution Curve (3000K, 4000K, 6500K)



Illuminance at a distance (3000K, 4000K, 6500K)



For feet multiply by 3.28

For fc divide by 10.7

Spread: 92.8°

Due to the manufacturing processes of LED, the polar candela distribution and distance luminaries only reflect statistical figures and do not necessarily correspond to the actual parameters of individual product that may differ from the typical values.

## Ordering Codes

| Fixture                              |          |       |             |               |               |
|--------------------------------------|----------|-------|-------------|---------------|---------------|
| Short Text                           | Power    | CCT   | Material    | EAN10         | EAN40         |
| LDTH DL WP 2X5.5W 830 4X1 CN OSRAM   | 2 × 5.5W | 3000K | AB388870055 | 4052899365711 | 4052899365728 |
| LDTH DL WP 2X5.5W 840 4X1 CN OSRAM   | 2 × 5.5W | 4000K | AB388880055 | 4052899365735 | 4052899365742 |
| LDTH DL WP 2X5.5W 865 4X1 CN OSRAM   | 2 × 5.5W | 6500K | AB388890055 | 4052899365759 | 4052899365766 |
| LDTH DL WP 2X5.5W 830 4X1 APAC OSRAM | 2 × 5.5W | 3000K | AB406880055 | 4052899371415 | 4052899371422 |
| LDTH DL WP 2X5.5W 840 4X1 APAC OSRAM | 2 × 5.5W | 4000K | AB406890055 | 4052899371439 | 4052899371446 |
| LDTH DL WP 2X5.5W 865 4X1 APAC OSRAM | 2 × 5.5W | 6500K | AB406900055 | 4052899371453 | 4052899371460 |
| LDTH DL WP 10W 830 4X1 OSRAM         | 10W      | 3000K | AB388900055 | 4052899365773 | 4052899365780 |
| LDTH DL WP 10W 840 4X1 OSRAM         | 10W      | 4000K | AB388910055 | 4052899365797 | 4052899365803 |
| LDTH DL WP 10W 865 4X1 OSRAM         | 10W      | 6500K | AB388920055 | 4052899365810 | 4052899365827 |